

May 2014

National Seal Systems Ltd present Barrierfold, Top Hung folding sliding patio door hardware.

Barrierfold is suitable for Commercial folding door partitions in applications such as between communial areas.

A folding system for patio doors. Components are made from stainless steel with a brushed stainless finish, 25 micron anodised aluminium track and channel (pvc insert in channel) and tough durable nylon wheels for a smooth quiet operation. Also the system has complete adjustment capabilities at every hanger and pivot point. Easy to specify and is available in both satin stainless and polished gold PVD finishes

Materials:-

Aluminium anodised top track, 4 wheel hangers with Nylon tyred wheels, Stainless Steel Hinges and solid Brass bodied flush bolts in either Satin Stainless or Polished Gold PVD finishes.



See Technical Data Sheets on the following pages.

Barrierfold



Note: even leaf systems can now have equal width leaves throughout

Maximum number of doors	7 each way
Maximum door weight	90 kg
Maximum door width	1000 mm
Maximum opening width	14000 mm
Maximum door height	3300 mm
Minimum door thickness	35 mm

A folding system for patio doors. Components are made from stainless steel with a brushed stainless finish, 25 micron anodised aluminium track and channel (pvc insert in channel) and tough durable nylon wheels for a smooth quiet operation. Also the system has complete adjustment capabilities at every hanger and pivot point. Easy to specify and is available in both satin stainless and polished gold PVD finishes.



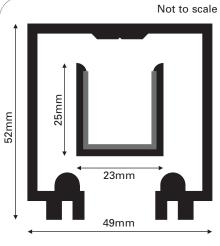


Knuckle Design

Barrierfold has been designed so that where possible all knuckles are suited with double bearings, including the pivot plates and end hangers. Only the meeting hardware has solid knuckles due to the interlocking design.

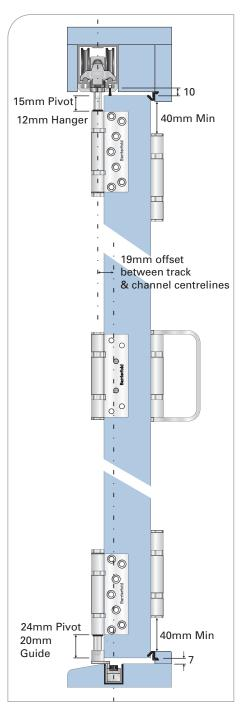


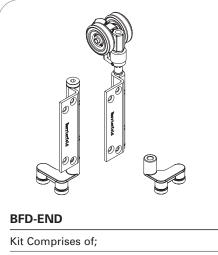
Gold PVD finish



Track lengths available: 1800mm, 2400mm or 4200mm

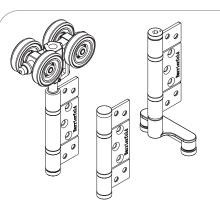
Ideal for: Folding patio doors





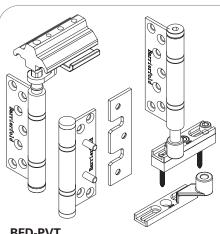
- 1 x End Hanger c/w bearing flaps
- 1 x End Guide c/w bearing flaps and
- LH/RH Foot plate

For use when end leaf closes to a Jamb.



BFD-HHG

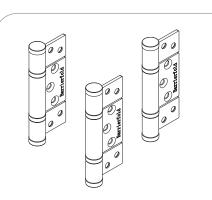
- Kit comprises of;
- 1 x Intermediate hanger
- 1 x Hinge
- 1 x Intermediate Guide



BFD-PVT

Kit comprises of:

- 1 xTop pivot c/w bearing knuckle
- 1 x Middle pivot hinge c/w bearing knuckle
- 1 x Bottom pivot set c/w bearing knuckle



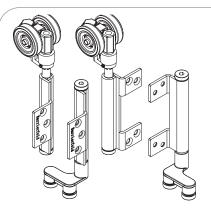
BFD-HSI / BFD-OHSI

Kit comprises of:

- HSI = 3 x Standard Hinges
- OHSI = 3 x Offset Hinges

For doors folding inwards

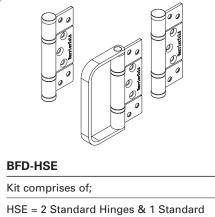
1 x OHSI needed on last hinge/break point before a 2 wheel end or meeting hanger



BFD-MHS

Kit comprises of:

- 1 Set of meeting hangers
- 1 Set of meeting guides
- Designed for 2+2 or 4+4 layouts.



Hinge Handle. OHSE = 2 x Offset Hinges & 1 Offset

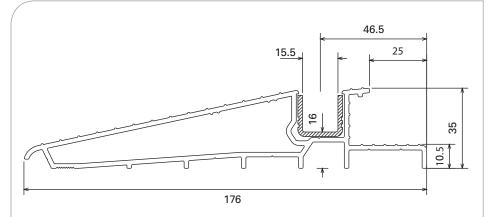
Hinge Handle.

For doors folding outwards. 1 x OHSE needed on last hinge/break point before a 2 wheel end or meeting hanger

BFD-FBK BFD-FBC BFD-FBN 6 **BFD-FBL** BFD-FBE

Barrierfold Flush Bolt Range

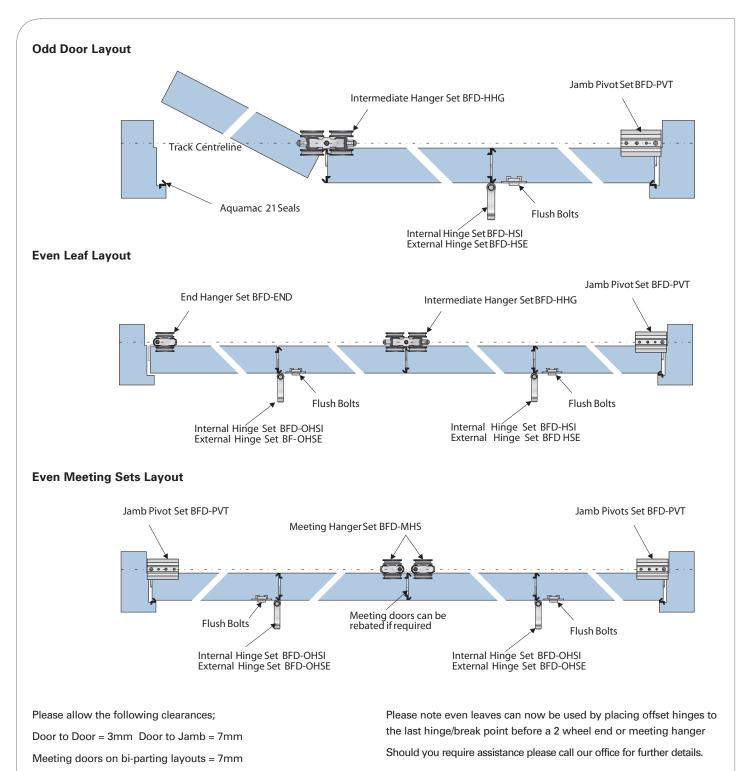
BFD-FBN Standard flush bolt 210mm BFD-FBL Locking flush bolt 210mm BFD-FBC Cranked flush bolt 210mm BFD-FBE Extended flush bolt 210mm BFD-FBK Extended cranked flush bolt 400mm



Aluminium self draining bottom threshold with Pvc Channel Insert

Alternative solution which replaces the need of a timber threshold with channel. Profile allows water to drain away from the channel. Satin Anodised finish. Available in 1800mm, 2400mm and 4200mm lengths.





Barrierfold kit selection

To select your hardware you must;

- 1. Select required track pack and length from below (Tracks can be joined).
- 2. Select the correct hardware based upon door layout and finish.
- 3. Weatherseals, brush strips and locks are also available call our sales office for details.

Track Pack Options	1800mm	2400mm	4200mm
Top Track and Channel Set	BFD-TC18	BFD-TC24	BFD-TC42
Top Track and Threshold Set	BFD-TT18	BFD-TT24	BFD-TT42

Layout	Options	Satin Stainless	PVD Gold
	Under 2.4m	BFD-1U-S	BFD-1U-G
1			
Single Swing Door	Over 2.4m	BFD-10-S	BFD-1O-G
A 2 Door Layout	Outward / Under 2.4m	BFD-2OU-S	BFD-2OU-G
	Inward / Under 2.4m	BFD-2IU-S	BFD-2IU-G
	Outward / Over 2.4m	BFD-200-S	BFD-200-G
	Inward / Over 2.4m	BFD-2IO-S	BFD-2IO-G
	Outward / Under 2.4m	BFD-3OU-S	BFD-3OU-G
N 3 Door Layout	Inward / Under 2.4m	BFD-3IU-S	BFD-3IU-G
	Outward / Over 2.4m	BFD-300-S	BFD-300-G
	Inward / Over 2.4m	BFD-3IO-S	BFD-3IO-G
٨٨	Outward / Under 2.4m	BFD-4OU-S	BFD-4OU-G
	Inward / Under 2.4m	BFD-4IU-S	BFD-4IU-G
4 Door Layout	Outward / Over 2.4m	BFD-400-S	BFD-400-G
	Inward / Over 2.4m	BFD-4IO-S	BFD-4IO-G
MV 5 Door Layout	Outward / Under 2.4m	BFD-5OU-S	BFD-5OU-G
	Inward / Under 2.4m	BFD-5IU-S	BFD-5IU-G
	Outward / Over 2.4m	BFD-500-S	BFD-500-G
	Inward / Over 2.4m	BFD-5IO-S	BFD-5IO-G
6 Door Layout	Outward / Under 2.4m	BFD-6OU-S	BFD-6OU-G
	Inward / Under 2.4m	BFD-6IU-S	BFD-6IU-G
	Outward / Over 2.4m	BFD-600-S	BFD-600-G
	Inward / Over 2.4m	BFD-6IO-S	BFD-6IO-G
7 Door Layout	Outward / Under 2.4m	BFD-70U-S	BFD-70U-G
	Inward / Under 2.4m	BFD-7IU-S	BFD-7IU-G
	Outward / Over 2.4m	BFD-700-S	BFD-700-G
	Inward / Over 2.4m	BFD-7IO-S	BFD-7IO-G
AA 2+2 Door Layout	Outward / Under 2.4m	BFD-22OU-S	BFD-22OU-G
	Inward / Under 2.4m	BFD-22IU-S	BFD-22IU-G
	Outward / Over 2.4m	BFD-2200-S	BFD-2200-G
	Inward / Over 2.4m	BFD-22IO-S	BFD-22IO-G
4+4 Door Layout	Outward / Under 2.4m	BFD-44OU-S	BFD-440U-G
	Inward / Under 2.4m	BFD-44IU-S	BFD-44IU-G
	Outward / Over 2.4m	BFD-4400-S	BFD-4400-G
	Inward / Over 2.4m	BFD-44IO-S	BFD-44IO-G